

#### **THIRD QUARTER 2023**

# Riverdale

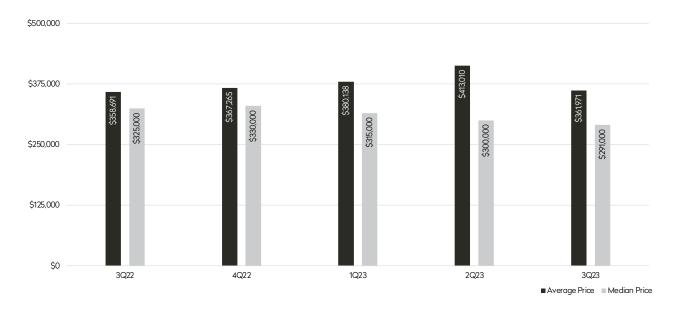
# **Apartments**

The average apartment price edged up 1% over the past year, to \$361,971.

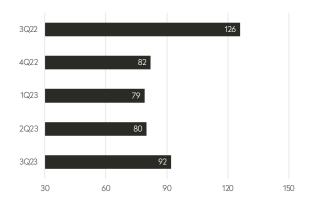
There were 27% fewer closings than 2022's third quarter.



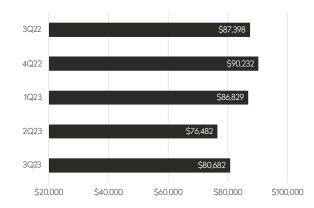
#### Average & Median Sales Price



#### **Number of Closings**



#### Average Cooperative Price Per Room



#### **THIRD QUARTER 2023**

# Riverdale

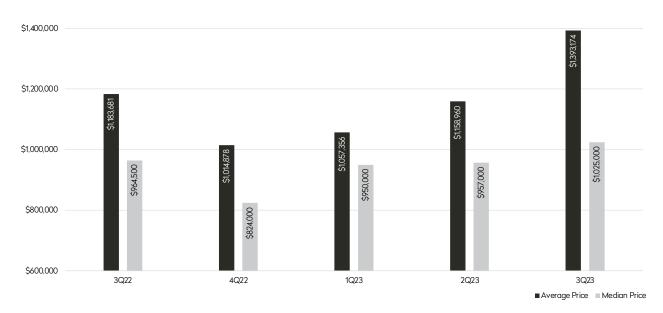
# 1-3 Family Houses

The median price for a 1-3 family house reached \$1 million for the first time, and was 6% higher than a year ago.

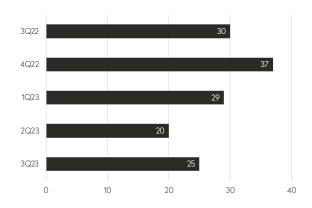
Closings were 17% lower than the third quarter of 2022.



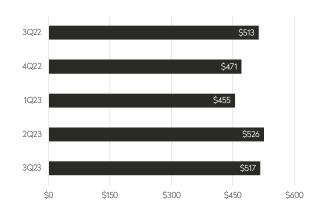
#### Average and Median Sales Price



#### **Number of Closings**



#### Average Price Per Square Foot



# Contact Us

## **THIRD QUARTER 2023**

Residential Market Report

#### **RIVERDALE**

#### Riverdale

3531 Johnson Avenue Riverdale, NY 10463 718-878-1700

#### CORPORATE

#### **Development Marketing**

451 West Broadway New York, NY 10012 212-521-5757

#### **BHS Relocation Services**

445 Park Avenue, 10th Floor New York, NY 10022 212-381-6521

## BHS THE Craft of Research

Prepared by Gregory Heym, Chief Economist, Brown Harris Stevens.

3Q23 data is preliminary and subject to revision in future reports. Data from the prior four quarters has been revised to include sales recorded after our initial reports were released.

To enable a fair comparison, only sales both closed and recorded during each quarter are included in the number of closings charts.

©2023 by Brown Harris Stevens. All Rights Reserved. This information may not be copied, used or distributed without Brown Harris Stevens' consent. While information is believed true, no guaranty is made of accuracy.







