

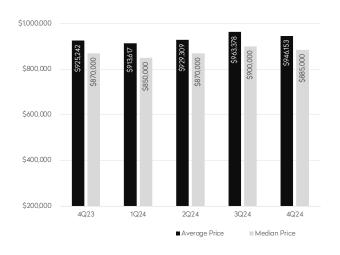
**Brown Harris Stevens** THE Craft of Research

## All Queens

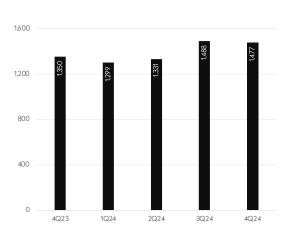
#### 1-3 FAMILY HOMES

Both the average and median 1-3 family home prices rose 2% over the past year. The number of sales rose 9% during that time to 1.477.

#### Average and Median Sales Prices



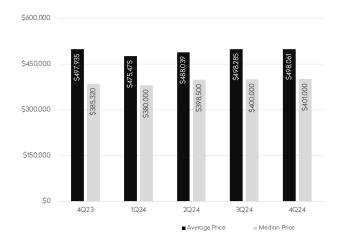
#### Number of Closings

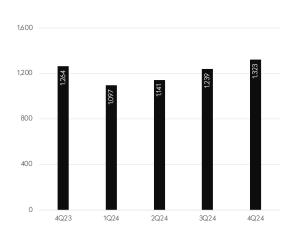


#### **APARTMENTS**

The average apartment price of \$498,061 was virtually unchanged from 2023's fourth quarter. There were 5% more closings reported than a year ago.

#### Average and Median Sales Prices





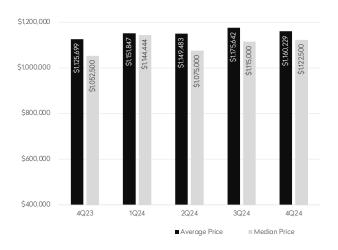
## Northwest Queens

Astoria / Ditmars Steinway / East Elmhurst / Elmhurst / Hunters Point / Jackson Heights / Long Island City / Sunnyside / Woodside

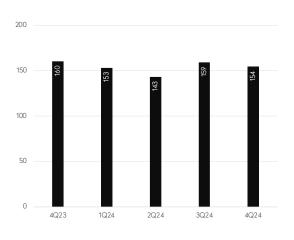
#### 1-3 FAMILY HOMES

At \$1,160,229, the average price was 3% higher than a year ago. The number of closings was 4% lower than 4Q23.

#### Average and Median Sales Prices



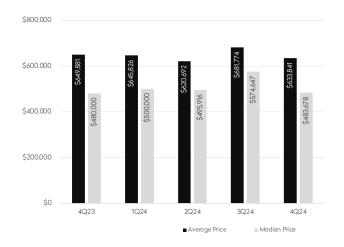
#### Number of Closings

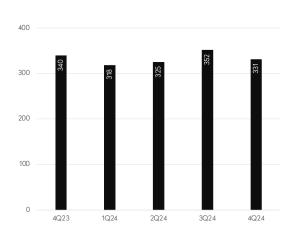


#### **APARTMENTS**

Apartment prices averaged \$633,841 in the fourth quarter, 2% less than a year ago. There were 3% fewer closings reported than during the fourth quarter of 2023.

#### Average and Median Sales Prices





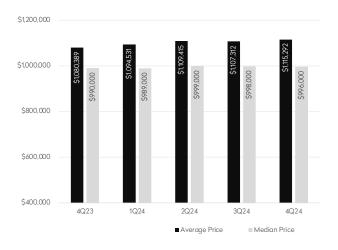
## Northeast Queens

Bay Terrace / Bayside / Bellerose / College Point / Douglaston / Floral Park / Flushing / Little Neck / Whitestone

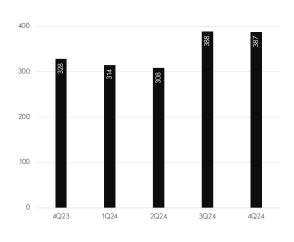
#### 1-3 FAMILY HOMES

The average price rose 3% over the past year to \$1,115,292. Closings were 18% higher than 2023's fourth quarter.

#### Average and Median Sales Prices



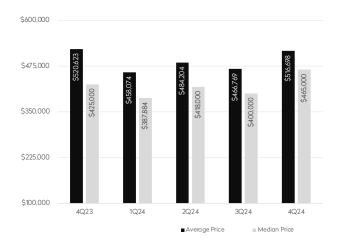
#### Number of Closings

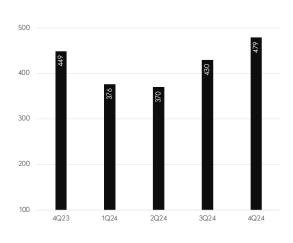


#### **APARTMENTS**

The average apartment price ticked down 1% over the past year to \$516,698. There were 7% more closings reported than during the fourth quarter of 2023.

#### Average and Median Sales Prices





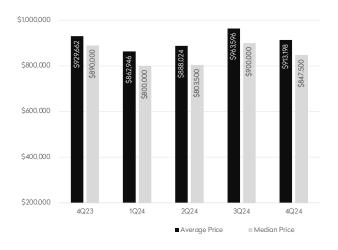
## Central Queens

Briarwood / Corona / Forest Hills / Fresh Meadows / Glen Oaks / Jamaica / Jamaica Estates / Jamaica Hills / Kew Gardens / Kew Gardens Hills / Rego Park / Richmond Hill / Woodhaven

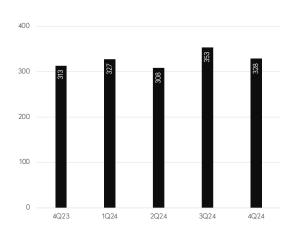
#### 1-3 FAMILY HOMES

The average price fell 2% from 2023's fourth quarter to \$913,198. The number of closings rose 5% from a year ago.

#### Average and Median Sales Prices



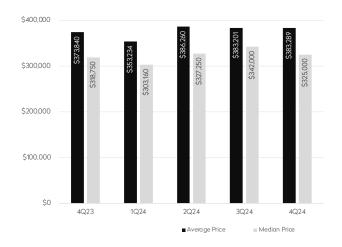
#### Number of Closings

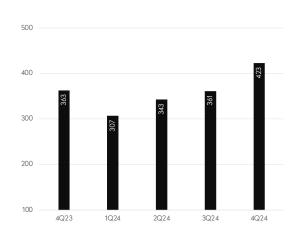


#### **APARTMENTS**

At \$383,289, the average apartment price was 3% above last year's level. The 423 closings reported last quarter beat 4Q23's total by 17%.

#### Average and Median Sales Prices





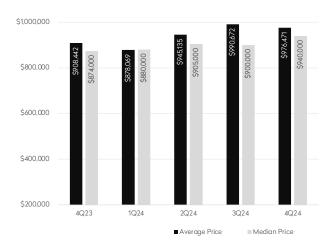
# Southwest Queens

Forest Park / Glendale / Maspeth / Middle Village / Ridgewood

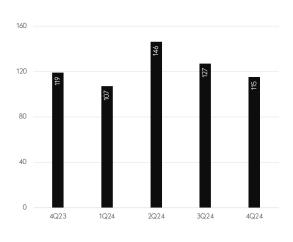
#### 1-3 FAMILY HOMES

The average price of \$976,471 during the fourth quarter was a 7% improvement compared to a year ago. Closings fell 3% from 2023's four quarter.

#### Average and Median Sales Prices



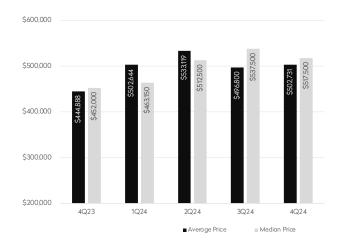
#### Number of Closings

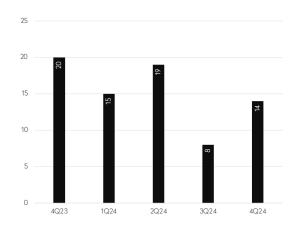


#### **APARTMENTS**

While strong gains were posted in both the average and median prices over the past year, this is a very small market where data can fluctuate greatly from quarter to quarter.

#### Average and Median Sales Prices





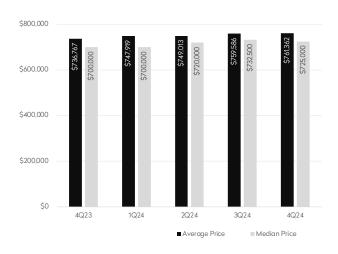
## Southeast Queens

Arverne / Bayswater / Belle Harbor / Breezy Point / Broad Channel / Cambria Heights / Edgemere / Far Rockaway / Hollis / Hollis Hills / Holliswood / Howard Beach / Laurelton / Neponsit / Ozone Park / Queens Village / Rockaway / Rockaway Beach / Rockaway Park / Rosedale / South Ozone Park / Springfield Gardens / St. Albans

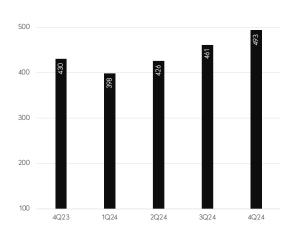
#### 1-3 FAMILY HOMES

Prices averaged \$761,362 in the fourth quarter, 3% more than a year ago. The number of closings rose 15% compared to the fourth quarter of 2023.

#### Average and Median Sales Prices



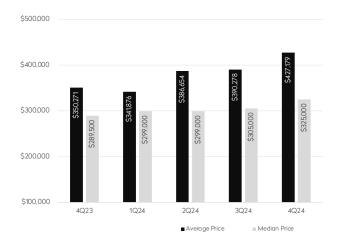
#### Number of Closings

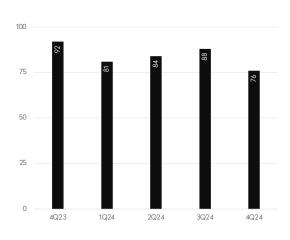


#### **APARTMENTS**

Large increases were posted over the past year in both the average and median apartment prices. While prices rose over the past year, the number of closings declined by 17%.

#### Average and Median Sales Prices





# Contact Us

## **FOURTH QUARTER 2024**

Residential Market Report

#### **QUEENS**

#### **Long Island City**

47-12 Vernon Boulevard Long Island City, NY 11101 718-878-1800

#### **Forest Hills**

73-01 Austin Street Forest Hills, NY 11375 718-520-0303

#### **CORPORATE**

#### **Development Marketing**

451 West Broadway New York, NY 10012 212-521-5757

#### **BHS Relocation Services**

445 Park Avenue. 10th Floor New York, NY 10022 212-381-6521

### BHS THE Craft of Research

Prepared by Gregory Heym, Chief Economist, Brown Harris Stevens.

4Q25 data is preliminary and subject to revision in future reports. Data from the prior four quarters has been revised to include sales recorded after our initial reports were released.

To enable a fair comparison, only sales both closed and recorded during each quarter are included in the number of closings charts.

©2025 by Brown Harris Stevens. All Rights Reserved. This information may not be copied, used or distributed without Brown Harris Stevens' consent. While information is believed true, no guaranty is made of accuracy.







