

Cover Property: BrownHarrisStevens.com WEB# 19916824

At 7.7-months, the months' supply of apartments for sale was unchanged from February, while dropping 13% from a year ago.

Condos posted a 16% decline from a year ago to 9.1 months' supply, while coops dropped 10% to 6.5 months.

With a 4.8-month supply of units for sale, Upper Manhattan was the tightest market in March.



BrownHarrisStevens.com WEB# 19815130



BrownHarrisStevens.com WEB# 20058363

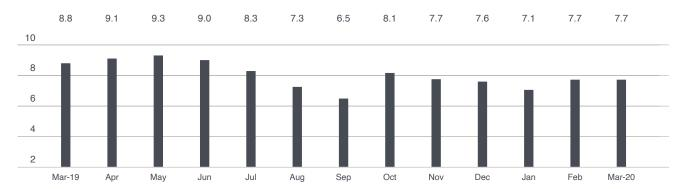
Definitions

Listings: Number of active listings transmitted through the Real Estate Board of New York's listing service at the beginning of the month.

Months' Supply: How many months it would take to sell all active listings in a given market. We calculate it by dividing the number of listings by the average number of closings over the prior 6 months. Historically, a months' supply between 6-7 months indicates a balanced market.

Manhattan March 2020 Inventory Report

Months' Supply: All Apartments



Condominiums

| | MA | RCH 2020 | FEBI | RUARY 2020 | MARCH 2019 | | |
|-----------|----------|----------------|-------------------------|------------|------------|----------------|--|
| | LISTINGS | MONTHS' SUPPLY | LISTINGS MONTHS' SUPPLY | | LISTINGS | MONTHS' SUPPLY | |
| Studio | 209 | 6.1 | 241 | 6.8 | 295 | 8.3 | |
| 1-Bedroom | 854 | 6.3 | 863 | 6.1 | 1,056 | 8.9 | |
| 2-Bedroom | 1,117 | 8.6 | 1,159 | 8.6 | 1,103 | 10.9 | |
| 3+Bedroom | 1,188 | 16.2 | 1,199 | 16.7 | 1,131 | 14.7 | |
| Loft | 131 | 11.2 | 122 | 10.6 | 157 | 12.6 | |
| All | 3,499 | 9.1 | 3,584 | 9.1 | 3,742 | 10.9 | |

| | M <i>A</i> | ARCH 2020 | FEBI | RUARY 2020 | MARCH 2019 | | |
|-----------|------------|----------------|----------|----------------|------------|----------------|--|
| | LISTINGS | MONTHS' SUPPLY | LISTINGS | MONTHS' SUPPLY | LISTINGS | MONTHS' SUPPLY | |
| Studio | 478 | 6.1 | 476 | 5.7 | 471 | 6.0 | |
| 1-Bedroom | 1,035 | 5.4 | 1,057 | 5.5 | 1,194 | 6.3 | |
| 2-Bedroom | 856 | 6.4 | 868 | 6.3 | 959 | 7.1 | |
| 3+Bedroom | 706 | 10.1 | 694 | 10.4 | 734 | 11.0 | |
| Loft | 123 | 8.2 | 128 | 8.7 | 149 | 10.9 | |
| All | 3,198 | 6.5 | 3,223 | 6.5 | 3,507 | 7.2 | |



BrownHarrisStevens.com WEB# 20071157



BrownHarrisStevens.com WEB# 20085676

East Side March 2020 Inventory Report

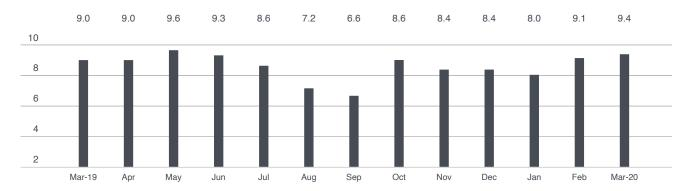
Generally 59th St. to 96th St., Fifth Ave. to the East River

BrownHarrisStevens.com WEB# 20065666



BrownHarrisStevens.com WEB# 20076089

Months' Supply: All Apartments



Condominiums

| | MA | ARCH 2020 | FEBI | RUARY 2020 | MARCH 2019 | | |
|-----------|----------|----------------|----------|----------------|------------|----------------|--|
| | LISTINGS | MONTHS' SUPPLY | LISTINGS | MONTHS' SUPPLY | LISTINGS | MONTHS' SUPPLY | |
| Studio | 28 | 8.4 | 35 | 10.5 | 32 | 9.6 | |
| 1-Bedroom | 98 | 6.0 | 100 | 5.8 | 138 | 9.6 | |
| 2-Bedroom | 136 | 9.8 | 143 | 9.5 | 145 | 10.4 | |
| 3+Bedroom | 251 | 25.1 | 243 | 22.8 | 190 | 11.9 | |
| All | 513 | 11.8 | 521 11.3 | | 505 | 10.6 | |

| | MA | ARCH 2020 | FEBI | RUARY 2020 | MARCH 2019 | | |
|-----------|-------------------------|-----------|-----------|-------------------------|------------|----------------|--|
| | LISTINGS MONTHS' SUPPLY | | LISTINGS | LISTINGS MONTHS' SUPPLY | | MONTHS' SUPPLY | |
| Studio | 109 | 7.4 | 117 | 7.9 | 120 | 7.7 | |
| 1-Bedroom | 294 | 6.5 | 276 | 6.3 | 346 | 7.5 | |
| 2-Bedroom | 308 | 7.9 | 303 | 7.7 | 311 | 7.5 | |
| 3+Bedroom | 354 | 13.5 | 350 | 12.6 | 346 | 11.2 | |
| All | 1,065 | 8.5 | 1,046 8.3 | | 1,123 | 8.4 | |

West Side March 2020 Inventory Report

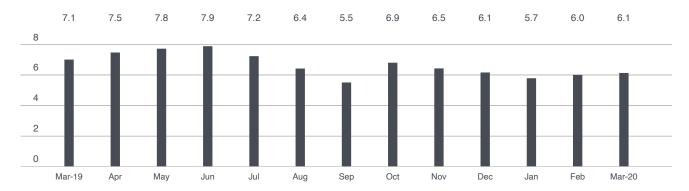
Generally 59th St. to 110th St., Hudson River to West of Fifth Ave.

BrownHarrisStevens.com WEB# 20085223



BrownHarrisStevens.com WEB# 20065695

Months' Supply: All Apartments



Condominiums

| | M.A | ARCH 2020 | FEBI | RUARY 2020 | MARCH 2019 | | |
|-----------|----------|----------------|----------|----------------|------------|----------------|--|
| | LISTINGS | MONTHS' SUPPLY | LISTINGS | MONTHS' SUPPLY | LISTINGS | MONTHS' SUPPLY | |
| Studio | 16 | 3.8 | 15 | 3.0 | 29 | 6.0 | |
| 1-Bedroom | 101 | 6.2 | 96 | 6.1 | 116 | 7.3 | |
| 2-Bedroom | 134 | 7.4 | 135 | 7.4 | 141 | 11.4 | |
| 3+Bedroom | 185 | 12.6 | 194 | 13.9 | 207 | 15.7 | |
| All | 436 | 8.2 | 440 | 8.3 | 493 | 10.7 | |

| | MA | ARCH 2020 | FEBI | RUARY 2020 | MARCH 2019 | | |
|-----------|-------------------------|-----------|----------|-------------------------|------------|----------------|--|
| | LISTINGS MONTHS' SUPPLY | | LISTINGS | LISTINGS MONTHS' SUPPLY | | MONTHS' SUPPLY | |
| Studio | 63 | 5.2 | 61 | 4.6 | 58 | 4.1 | |
| 1-Bedroom | 152 | 4.2 | 160 | 4.2 | 144 | 4.0 | |
| 2-Bedroom | 143 | 4.5 | 150 | 4.4 | 170 | 6.0 | |
| 3+Bedroom | 133 | 7.2 | 130 | 7.1 | 136 | 8.4 | |
| All | 491 | 5.0 | 501 | 4.8 | 508 | 5.4 | |

Midtown East March 2020 Inventory Report

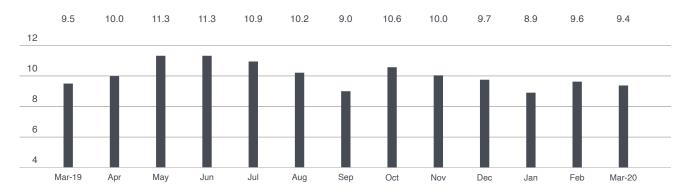
Generally 34th to 59th Street, Fifth Avenue to the East River

BrownHarrisStevens.com WEB# 20078589



BrownHarrisStevens.com WEB# 20074065

Months' Supply: All Apartments



Condominiums

| | MA | ARCH 2020 | FEBI | RUARY 2020 | MARCH 2019 | | |
|-----------|----------|----------------|-------------------------|------------|------------|----------------|--|
| | LISTINGS | MONTHS' SUPPLY | LISTINGS MONTHS' SUPPLY | | LISTINGS | MONTHS' SUPPLY | |
| Studio | 26 | 5.2 | 25 | 5.2 | 40 | 5.6 | |
| 1-Bedroom | 87 | 7.2 | 102 | 7.5 | 139 | 7.4 | |
| 2-Bedroom | 159 | 16.2 | 167 | 16.2 | 139 | 9.6 | |
| 3+Bedroom | 100 | 26.1 | 106 30.3 | | 107 | 20.7 | |
| All | 372 | 12.1 | 400 12.4 | | 425 | 9.3 | |

| | MA | RCH 2020 | FEBI | RUARY 2020 | MARCH 2019 | | |
|-----------|-------------------------|----------|-------------------------|------------|------------|----------------|--|
| | LISTINGS MONTHS' SUPPLY | | LISTINGS MONTHS' SUPPLY | | LISTINGS | MONTHS' SUPPLY | |
| Studio | 119 | 6.7 | 118 | 6.2 | 105 | 6.2 | |
| 1-Bedroom | 217 | 7.9 | 226 | 8.1 | 237 | 9.2 | |
| 2-Bedroom | 156 | 9.1 | 152 | 8.5 | 169 | 10.6 | |
| 3+Bedroom | 89 | 11.1 | 87 | 15.8 | 91 | 23.7 | |
| All | 581 | 8.3 | 583 8.3 | | 602 | 9.6 | |

March 2020 Inventory Report

Generally 34th to 59th Street, Hudson River to West of Fifth Avenue

BrownHarrisStevens.com WEB# 20074035



BrownHarrisStevens.com WEB# 20074021

Months' Supply: All Apartments

| | 11.6 | 10.9 | 10.5 | 9.8 | 9.7 | 8.9 | 8.6 | 10.2 | 9.8 | 9.9 | 9.2 | 9.8 | 9.3 | |
|----|--------|------|------|-----|-----|-----|-----|------|-----|-----|-----|-----|--------|--|
| 14 | | | | | | | | | | | | | | |
| 12 | | | | | | | | | | | | | | |
| 10 | | | | | | | | _ | | | | | | |
| 8 | | | | | | | | | | | | | | |
| 6 | | | | | | | | | | | | | | |
| | Mar-19 | Apr | May | Jun | Jul | Aug | Sep | Oct | Nov | Dec | Jan | Feb | Mar-20 | |

Condominiums

| | MA | RCH 2020 | FEBI | RUARY 2020 | MARCH 2019 | | |
|-----------|-------------------------|----------|----------|-------------------------|------------|----------------|--|
| | LISTINGS MONTHS' SUPPLY | | LISTINGS | LISTINGS MONTHS' SUPPLY | | MONTHS' SUPPLY | |
| Studio | 30 | 3.8 | 35 | 4.8 | 70 | 13.1 | |
| 1-Bedroom | 162 | 8.7 | 161 | 8.5 | 182 | 10.1 | |
| 2-Bedroom | 148 | 11.8 | 159 | 12.1 | 137 | 12.6 | |
| 3+Bedroom | 122 | 10.9 | 123 | 12.1 | 106 | 19.3 | |
| All | 462 | 9.2 | 478 | 9.7 | 495 | 12.5 | |

| | MA | ARCH 2020 | FEBI | RUARY 2020 | MARCH 2019 | | |
|-----------|-------------------------|-----------|-------------------------|------------|------------|----------------|--|
| | LISTINGS MONTHS' SUPPLY | | LISTINGS MONTHS' SUPPLY | | LISTINGS | MONTHS' SUPPLY | |
| Studio | 20 | 5.2 | 23 | 6.0 | 35 | 7.8 | |
| 1-Bedroom | 59 | 9.6 | 56 | 9.1 | 76 | 8.4 | |
| 2-Bedroom | 36 | 16.6 | 36 | 19.6 | 38 | 12.7 | |
| 3+Bedroom | 16 | 13.7 | 16 | 24.0 | 16 | 19.2 | |
| All | 131 | 9.8 | 131 | 10.5 | 165 | 9.5 | |

Downtown March 2020 Inventory Report

34th St. to 14th St.



BrownHarrisStevens.com WEB# 20021676



BrownHarrisStevens.com WEB# 19846148

Months' Supply: All Apartments



Condominiums

| | МА | RCH 2020 | FEB | RUARY 2020 | MARCH 2019 | | |
|-----------|-------------------------|----------|-------------------------|------------|------------|----------------|--|
| | LISTINGS MONTHS' SUPPLY | | LISTINGS MONTHS' SUPPLY | | LISTINGS | MONTHS' SUPPLY | |
| Studio | 20 | 6.0 | 25 | 6.8 | 24 | 6.3 | |
| 1-Bedroom | 112 | 6.7 | 113 | 6.2 | 136 | 8.0 | |
| 2-Bedroom | 164 | 8.9 | 165 | 8.5 | 160 | 11.4 | |
| 3+Bedroom | 183 | 22.0 | 183 | 21.1 | 162 | 21.1 | |
| Loft | 19 | 9.5 | 21 | 10.5 | 35 | 12.4 | |
| All | 498 | 10.2 | 507 | 9.7 | 517 | 11.4 | |

| | MARCH 2020 | | FEBRUARY 2020 | | MARCH 2019 | |
|-----------|------------|----------------|---------------|----------------|------------|----------------|
| | LISTINGS | MONTHS' SUPPLY | LISTINGS | MONTHS' SUPPLY | LISTINGS | MONTHS' SUPPLY |
| Studio | 80 | 5.4 | 68 | 4.3 | 74 | 5.5 |
| 1-Bedroom | 115 | 4.8 | 121 | 5.3 | 143 | 6.0 |
| 2-Bedroom | 55 | 5.2 | 60 | 5.7 | 73 | 7.4 |
| 3+Bedroom | 24 | 6.9 | 23 | 7.7 | 27 | 9.5 |
| Loft | 35 | 9.1 | 37 | 8.9 | 37 | 7.9 |
| All | 309 | 5.4 | 309 | 5.5 | 354 | 6.5 |

Downtown March 2020 Inventory Report

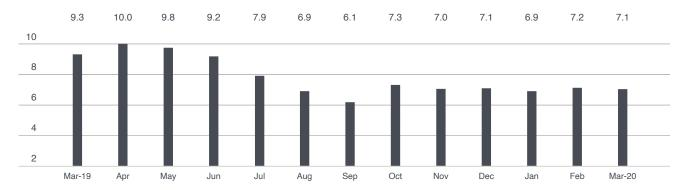
South of 14th St.

BrownHarrisStevens.com WEB# 20091934



BrownHarrisStevens.com WEB# 20078814

Months' Supply: All Apartments



Condominiums

| | MARCH 2020 | | FEBRUARY 2020 | | MARCH 2019 | |
|-----------|------------|----------------|---------------|----------------|------------|----------------|
| | LISTINGS | MONTHS' SUPPLY | LISTINGS | MONTHS' SUPPLY | LISTINGS | MONTHS' SUPPLY |
| Studio | 80 | 9.6 | 94 | 10.1 | 87 | 9.3 |
| 1-Bedroom | 236 | 6.0 | 235 | 5.4 | 292 | 11.9 |
| 2-Bedroom | 303 | 7.8 | 315 | 7.7 | 293 | 12.7 |
| 3+Bedroom | 290 | 14.6 | 292 | 14.8 | 309 | 12.6 |
| Loft | 104 | 11.1 | 95 | 10.6 | 116 | 13.4 |
| All | 1,013 | 8.7 | 1,031 | 8.4 | 1,097 | 12.2 |

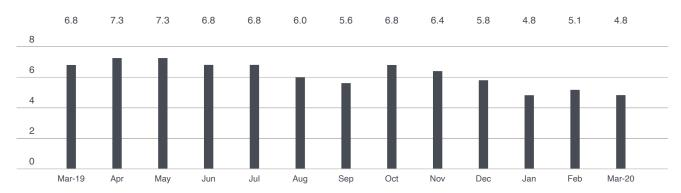
| | MARCH 2020 | | FEBRUARY 2020 | | MARCH 2019 | |
|-----------|------------|----------------|---------------|----------------|------------|----------------|
| | LISTINGS | MONTHS' SUPPLY | LISTINGS | MONTHS' SUPPLY | LISTINGS | MONTHS' SUPPLY |
| Studio | 74 | 5.9 | 76 | 5.4 | 69 | 5.3 |
| 1-Bedroom | 137 | 3.6 | 151 | 4.1 | 168 | 4.5 |
| 2-Bedroom | 95 | 4.9 | 104 | 5.5 | 125 | 6.4 |
| 3+Bedroom | 42 | 6.8 | 44 | 8.5 | 57 | 9.2 |
| Loft | 82 | 8.6 | 83 | 8.9 | 97 | 11.4 |
| All | 430 | 5.0 | 458 | 5.5 | 516 | 6.1 |

Upper Manhattan

March 2020 Inventory Report

Generally North of 96th Street on the East Side, and 110th St. on the West Side

Months' Supply: All Apartments



BrownHarrisStevens.com WEB# 20029136

BrownHarrisStevens.com WEB# 19988941

Condominiums

| | MARCH 2020 | | FEBRUARY 2020 | | MARCH 2019 | |
|-----------|------------|----------------|---------------|----------------|------------|----------------|
| | LISTINGS | MONTHS' SUPPLY | LISTINGS | MONTHS' SUPPLY | LISTINGS | MONTHS' SUPPLY |
| Studio | 9 | 4.2 | 12 | 6.0 | 13 | 7.8 |
| 1-Bedroom | 58 | 3.5 | 57 | 3.9 | 55 | 5.3 |
| 2-Bedroom | 80 | 4.5 | 79 | 4.6 | 89 | 7.1 |
| 3+Bedroom | 58 | 10.5 | 59 | 11.4 | 53 | 10.6 |
| All | 205 | 4.9 | 207 | 5.4 | 210 | 7.1 |

| | MARCH 2020 | | FEBRUARY 2020 | | MARCH 2019 | |
|-----------|------------|----------------|---------------|----------------|------------|----------------|
| | LISTINGS | MONTHS' SUPPLY | LISTINGS | MONTHS' SUPPLY | LISTINGS | MONTHS' SUPPLY |
| Studio | 14 | 4.9 | 14 | 4.7 | 10 | 6.7 |
| 1-Bedroom | 64 | 4.3 | 69 | 4.3 | 89 | 6.8 |
| 2-Bedroom | 64 | 4.4 | 66 | 4.7 | 75 | 4.6 |
| 3+Bedroom | 49 | 6.8 | 46 | 6.7 | 65 | 10.8 |
| All | 191 | 4.8 | 195 | 4.9 | 239 | 6.5 |

Contact us

West Side

Managing Director of Sales



Madison Avenue

East Side

BHS Residential Management

Downtown

Stephen Klym, EVP Managing Director of Sales

Stevens **Development** Marketing

Brown Harris

Tribeca

Stephen Klym, EVP Managing Director of Sales

Brooklyn Heights

Prepared by Lisa Rae Castrigno, SVP of Research.

©2020 by Brown Harris Stevens. All Rights Reserved. This information may not be copied, used or distributed without Brown Harris Stevens' consent. While information is believed true, no guaranty is made of accuracy.



Park Slope

Managing Director of Sales

Park Slope