

Brown Harris Stevens

We're growing!

Halstead is joining Brown Harris Stevens - which means BHS now has **2,500** agents and **55** offices in luxury markets across NYC, the Tristate area, the Hamptons, Palm Beach, and Miami.

Historically ranked among the nation's top residential firms, in 2019 both firms combined closed **6,000** transactions totaling more than **\$9 billion**.

Simply put, we have more resources than ever to support our trusted clients.

We are here to serve you, and Brown Harris Stevens has never been stronger. We look forward to working together.



August 2020 Highlights

The 14.3-month supply of Manhattan apartments for sale in August, represents the highest inventory level in the seven-year history of our report.

A modest recovery in closings was more than offset by a SUI'SC in new listings.

Condo inventory levels were 14% higher than July, while co-ops posted a 27% increase.

Definitions

Listings: Number of active listings transmitted through the Real Estate Board of New York's listing service at the beginning of the month.

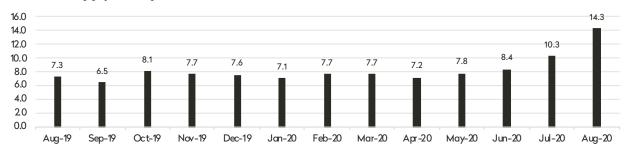
Months' Supply: How many months it would take to sell all active listings in a given market. We calculate it by dividing the number of listings by the average number of closings over the prior 6 months. Historically, a months' supply between 6-7 months indicates a balanced market.



Inventory Report








Condominiums

August 2020		July 2020		August 2019	
Listings	Months' Supply	Listings	Months' Supply	Listings	Months' Supply
243	11.2	195	8.0	281	9.2
1,010	12.7	863	8.5	1,023	6.0
1,348	15.6	1,167	11.7	1,236	8.2
1,330	26.9	1,207	21.6	1,223	11.7
161	21.0	142	16.1	157	8.6
4,092	16.7	3,574	12.3	3,920	8.3
	243 1,010 1,348 1,330 161	Listings Months' Supply 243 11.2 1,010 12.7 1,348 15.6 1,330 26.9 161 21.0	Listings Months' Supply Listings 243 11.2 195 1,010 12.7 863 1,348 15.6 1,167 1,330 26.9 1,207 161 21.0 142	Listings Months' Supply Listings Months' Supply 243 11.2 195 8.0 1,010 12.7 863 8.5 1,348 15.6 1,167 11.7 1,330 26.9 1,207 21.6 161 21.0 142 16.1	Listings Months' Supply Listings Months' Supply Listings 243 11.2 195 8.0 281 1,010 12.7 863 8.5 1,023 1,348 15.6 1,167 11.7 1,236 1,330 26.9 1,207 21.6 1,223 161 21.0 142 16.1 157

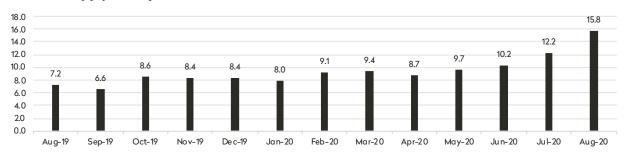
	August 2020		July 2020		August 2019	
	Listings	Months' Supply	Listings	Months' Supply	Listings	Months' Supply
Studio	674	12.9	484	8.1	454	5.5
1-Bedroom	1,375	10.5	1,110	7.6	1,159	6.0
2-Bedroom	1,155	13.3	873	9.1	973	6.9
3+Bedroom	772	15.9	652	11.8	654	7.7
Loft	125	11.2	102	9.1	142	8.8
All	4,101	12.5	3,221	8.7	3,382	6.5

Inventory Report

Generally 59th St. to 96th St., Fifth Ave. to the East River







Condominiums

	August 2020		July 2020		August 2019	
	Listings	Months' Supply	Listings	Months' Supply	Listings	Months' Supply
Studio	26	11.1	24	9.6	34	7.3
1-Bedroom	120	11.8	109	9.0	120	5.8
2-Bedroom	160	15.0	134	12.4	140	6.7
3+Bedroom	282	41.3	255	33.3	214	11.0
All	588	19.6	522	15.7	508	7.7

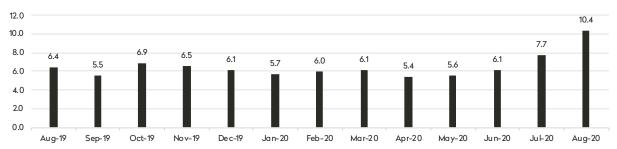
	August 2020		July 2020		August 2019	
	Listings	Months' Supply	Listings	Months' Supply	Listings	Months' Supply
Studio	166	16.1	116	10.5	96	5.5
1-Bedroom	357	11.7	307	9.0	306	6.0
2-Bedroom	367	14.5	285	10.8	308	7.8
3+Bedroom	355	18.1	307	14.5	307	8.3
All	1,245	14.5	1,015	10.9	1,017	7.0

Inventory Report

Generally 59th St. to 110th St., Hudson River to West of Fifth Ave.







Condominiums

	August 2020		July 2020		August 2019	
	Listings	Months' Supply	Listings	Months' Supply	Listings	Months' Supply
Studio	30	12.0	23	9.2	32	10.7
1-Bedroom	129	9.0	106	6.5	127	7.3
2-Bedroom	159	8.3	138	6.6	150	9.0
3+Bedroom	214	14.4	194	13.2	222	10.7
All	532	10.5	461	8.5	531	9.2

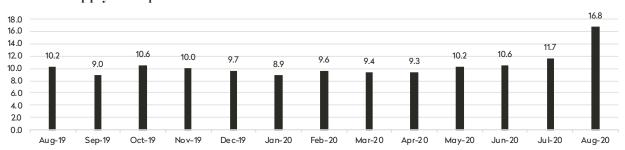
	August 2020		July 2020		August 2019	
	Listings	Months' Supply	Listings	Months' Supply	Listings	Months' Supply
Studio	80	8.6	66	6.2	57	4.1
1-Bedroom	221	9.2	173	6.1	181	5.0
2-Bedroom	211	10.7	167	7.5	162	4.7
3+Bedroom	176	13.4	141	8.9	129	5.4
All	688	10.4	547	7.1	529	4.9

Inventory Report

Generally 34th to 59th Street, Fifth Avenue to the East River








Condominiums

	August 2020		July 2020		August 2019	
	Listings	Months' Supply	Listings	Months' Supply	Listings	Months' Supply
Studio	31	9.3	21	4.7	35	9.1
1-Bedroom	125	13.9	99	9.0	124	7.6
2-Bedroom	152	15.7	136	13.4	151	11.5
3+Bedroom	90	60.0	90	36.0	105	13.1
All	398	16.9	346	12.3	415	10.0

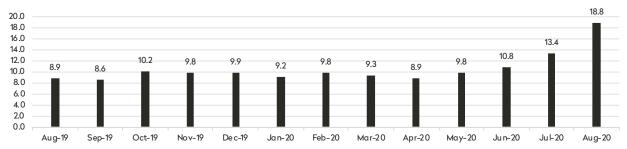
	August 2020		July 2020		August 2019	
	Listings	Months' Supply	Listings	Months' Supply	Listings	Months' Supply
Studio	149	19.0	109	9.9	114	6.8
1-Bedroom	230	12.7	203	9.8	242	9.9
2-Bedroom	212	17.7	152	11.4	194	12.7
3+Bedroom	82	37.8	80	28.2	86	16.6
All	673	16.8	544	11.4	636	10.3

Inventory Report

Generally 34th to 59th Street, Hudson River to West of Fifth Avenue







Condominiums


	August 2020		July 2020		August 2019	
	Listings	Months' Supply	Listings	Months' Supply	Listings	Months' Supply
Studio	30	7.2	25	5.4	46	8.1
1-Bedroom	158	17.6	152	11.1	173	7.4
2-Bedroom	163	21.3	143	16.2	153	8.6
3+Bedroom	134	36.5	127	26.3	125	18.8
All	485	19.8	447	14.0	497	9.3

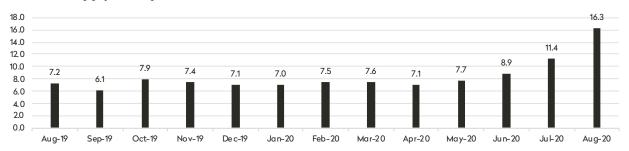
	August 2020		July 2020		August 2019	
	Listings	Months' Supply	Listings	Months' Supply	Listings	Months' Supply
Studio	28	9.3	16	5.3	29	6.4
1-Bedroom	81	18.7	63	13.0	68	7.8
2-Bedroom	48	22.2	40	17.1	34	7.8
3+Bedroom	14	16.8	14	14.0	17	11.3
All	171	16.5	133	11.9	148	7.8

Inventory Report

34th St. to 14th St.







Condominiums

	August 2020		July 2020		August 2019	
	Listings	Months' Supply	Listings	Months' Supply	Listings	Months' Supply
Studio	27	8.1	18	5.1	21	6.0
1-Bedroom	155	16.0	127	10.0	132	4.4
2-Bedroom	212	22.7	184	17.0	203	8.5
3+Bedroom	201	38.9	175	31.8	186	14.7
Loft	30	60.0	24	24.0	34	18.5
All	625	22.3	528	15.8	576	8.0

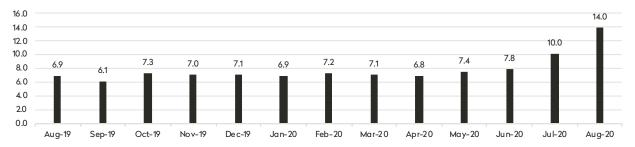
	August 2020		July 2020		August 2019	
	Listings	Months' Supply	Listings	Months' Supply	Listings	Months' Supply
Studio	125	12.9	82	7.9	83	5.3
1-Bedroom	189	10.0	135	6.9	155	5.5
2-Bedroom	80	12.0	51	7.3	78	8.4
3+Bedroom	33	24.8	22	11.0	22	6.0
Loft	44	16.5	38	15.2	37	10.1
All	471	12.0	328	7.9	375	6.2

Inventory Report

South of 14th St.







Condominiums

	August 2020		July 2020		August 2019	
	Listings	Months' Supply	Listings	Months' Supply	Listings	Months' Supply
Studio	78	14.6	70	12.7	101	13.5
1-Bedroom	257	13.8	214	9.2	279	5.3
2-Bedroom	374	19.3	332	13.6	351	8.4
3+Bedroom	319	22.8	290	17.1	322	9.7
Loft	121	17.3	108	14.1	115	7.7
All	1,149	17.9	1,014	13.1	1,168	7.8

	August 2020		July 2020		August 2019	
	Listings	Months' Supply	Listings	Months' Supply	Listings	Months' Supply
Studio	116	10.4	86	6.7	63	4.9
1-Bedroom	209	8.5	155	5.6	151	4.4
2-Bedroom	148	11.8	110	7.3	116	5.3
3+Bedroom	64	11.6	44	7.3	52	6.9
Loft	68	9.5	59	7.9	94	8.2
All	605	9.9	454	6.6	476	5.4

Inventory Report

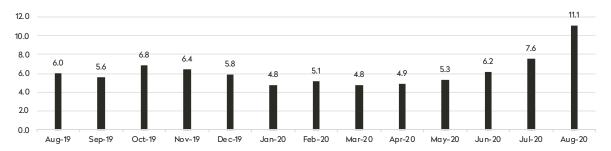
Generally North of 96th Street on the East Side, and 110th St. on the West Side



August 2020 Inventory Report **Upper Manhattan**



Months' Supply: All Apartments



Condominiums

	August 2020		July 2020		August 2019	
	Listings	Months' Supply	Listings	Months' Supply	Listings	Months' Supply
Studio	22	33.0	15	11.3	16	6.9
1-Bedroom	67	7.3	57	4.4	71	6.5
2-Bedroom	135	12.7	106	8.0	88	5.4
3+Bedroom	91	26.0	78	20.3	50	10.3
All	315	13.1	256	8.1	225	6.5

	August 2020		July 2020		August 2019	
	Listings	Months' Supply	Listings	Months' Supply	Listings	Months' Supply
Studio	11	8.3	10	6.0	14	8.4
1-Bedroom	96	9.6	75	7.1	60	5.4
2-Bedroom	92	10.0	70	7.1	82	4.9
3+Bedroom	49	7.7	45	6.6	45	6.8
All	248	9.2	200	6.9	201	5.6

Inventory Report Manhattan Apartments

East Side

445 Park Avenue New York, NY 10022 212.906.9200

West Side

1926 Broadway New York, NY 10023 212.588.5600

Downtown

130 Fifth Avenue New York, NY 10011 212.906.0500

Tribeca

43 North Moore Street New York, NY 10013 212.452.4500

Development Marketing

445 Park Avenue New York, NY 10022 212.521.5757

Halstead is coming to

Brown Harris Stevens

East Side

770 Lexington Avenue New York, NY 10065 212.317.7800

West Side

408 Columbus Avenue New York, NY 10024 212.769.3000

Village

831 Broadway New York, NY 10003 212.381.6500

Soho

451 West Broadway New York, NY 10012 212.381.4200

Harlem

2169 Frederick Douglass Boulevard New York, NY 10026 212.381.2570

Washington Heights

819 West 187th Street New York, NY 10033 212.381.2452





Prepared by Lisa Rae Castrigno, SVP of Research.

©2020 by Brown Harris Stevens. All Rights Reserved. This information may not be copied, used or distributed without Brown Harris Stevens' consent. While information is believed true, no guaranty is made of accuracy.



BrownHarrisStevens.com NEW YORK CITY · HAMPTONS · PALM BEACH · MIAMI · WORLDWIDE

