January 2017

BROWN HARRIS STEVENS Established 1873





January 2017 Highlights

The absorption rate for Manhattan apartments fell to 4.6 months in January, but remained 39% higher than a year ago.

The condo rate climbed 45% from January 2016, while the coop rate rose 38%.

Upper Manhattan remained the tightest market in January, with just a 3.0-month supply of units for sale.



BrownHarrisStevens.com WEB# 15776247



BrownHarrisStevens.com WEB# 16016007

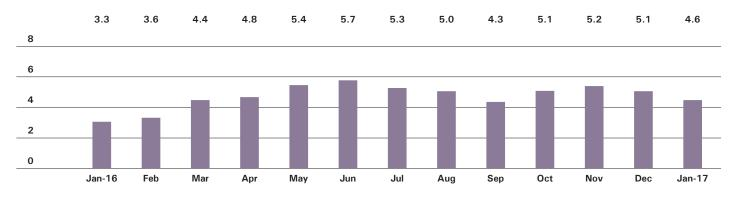
Definitions

Listings: Number of active listings transmitted through the Real Estate Board of New York's listing service at the beginning of the month.

Absorption Rate: How many months it would take to sell all active listings in a given market. We calculate it by dividing the number of listings by the average number of closings over the prior 6 months. Historically, an absorption rate between 6-9 months indicates a balanced market.

Manhattan

ABSORPTION RATE IN MONTHS: ALL APARTMENTS



CONDOMINIUMS

	JANUARY 2017		DECEMBER 2016		JANUARY 2016	
	LISTINGS	ABSORPTION RATE	LISTINGS	ABSORPTION RATE	LISTINGS	ABSORPTION RATE
Studio	133	3.0	157	3.3	141	2.5
1-Bedroom	661	4.4	753	4.8	556	2.9
2-Bedroom	861	6.4	944	6.7	650	3.6
3+Bedroom	916	9.2	990	9.8	778	7.4
Loft	171	5.6	219	7.3	182	6.3
All	2,742	6.0	3,063	6.4	2,307	4.1

	JANUARY 2017		DECEMBER 2016		JANUARY 2016	
	LISTINGS	ABSORPTION RATE	LISTINGS	ABSORPTION RATE	LISTINGS	ABSORPTION RATE
Studio	215	2.1	259	2.4	208	1.8
1-Bedroom	570	2.7	755	3.4	445	1.9
2-Bedroom	508	3.4	629	3.9	394	2.5
3+Bedroom	471	8.0	556	8.5	413	5.6
Loft	167	4.4	217	5.5	118	2.7
All	1,931	3.4	2,416	4.0	1,578	2.5



East Side

GENERALLY 59TH ST. TO 96TH ST., FIFTH AVE. TO THE EAST RIVER



BrownHarrisStevens.com WEB# 15982684



BrownHarrisStevens.com WEB# 14898848

ABSORPTION RATE IN MONTHS: ALL APARTMENTS



CONDOMINIUMS

	JANUARY 2017		DECE	DECEMBER 2016		JANUARY 2016	
	LISTINGS	ABSORPTION RATE	LISTINGS	ABSORPTION RATE	LISTINGS	ABSORPTION RATE	
Studio	11	1.6	14	2.2	14	2.1	
1-Bedroom	61	3.0	71	3.3	89	2.8	
2-Bedroom	129	7.3	142	7.5	82	3.3	
3+Bedroom	159	11.4	171	11.7	143	9.0	
All	360	6.1	398	6.4	328	4.1	

	JANUARY 2017		DECEMBER 2016		JANUARY 2016	
	LISTINGS	ABSORPTION RATE	LISTINGS	ABSORPTION RATE	LISTINGS	ABSORPTION RATE
Studio	48	2.2	64	3.0	53	1.9
1-Bedroom	153	2.9	203	3.6	135	2.2
2-Bedroom	179	4.0	229	4.9	152	3.1
3+Bedroom	229	10.5	266	10.4	224	7.0
All	609	4.3	762	5.1	564	3.3

West Side

GENERALLY 59TH TO 110TH STREET, HUDSON RIVER TO WEST OF FIFTH AVENUE

BrownHarrisStevens.com WEB# 14331307

ABSORPTION RATE IN MONTHS: ALL APARTMENTS



CONDOMINIUMS

	JANUARY 2017		DECEMBER 2016		JANUARY 2016	
	LISTINGS	ABSORPTION RATE	LISTINGS	ABSORPTION RATE	LISTINGS	ABSORPTION RATE
Studio	11	2.1	13	2.4	15	1.8
1-Bedroom	75	4.2	82	4.0	46	1.4
2-Bedroom	84	4.5	95	5.1	79	2.0
3+Bedroom	136	7.4	151	9.6	151	6.0
All	306	5.1	341	5.7	291	2.7

	JANUARY 2017		DECEMBER 2016		JANUARY 2016	
	LISTINGS	ABSORPTION RATE	LISTINGS	ABSORPTION RATE	LISTINGS	ABSORPTION RATE
Studio	22	1.3	22	1.2	28	1.5
1-Bedroom	103	2.3	136	3.0	53	1.1
2-Bedroom	67	1.9	87	2.3	50	1.4
3+Bedroom	76	4.5	104	5.5	67	3.1
All	268	2.4	349	2.9	198	1.6

Midtown East

GENERALLY 34TH TO 59TH STREET, FIFTH AVENUE TO THE EAST RIVER

BrownHarrisStevens.com WEB# 15769524

ABSORPTION RATE IN MONTHS: ALL APARTMENTS



CONDOMINIUMS

	JANUARY 2017		DECEMBER 2016		JANUARY 2016	
	LISTINGS	ABSORPTION RATE	LISTINGS	ABSORPTION RATE	LISTINGS	ABSORPTION RATE
Studio	18	2.6	18	2.5	24	2.7
1-Bedroom	108	5.5	124	6.7	108	3.8
2-Bedroom	100	5.7	110	6.3	113	5.3
3+Bedroom	109	10.4	117	11.3	97	14.9
All	335	6.1	369	6.9	342	5.3

	JANUARY 2017		DECEMBER 2016		JANUARY 2016	
	LISTINGS	ABSORPTION RATE	LISTINGS	ABSORPTION RATE	LISTINGS	ABSORPTION RATE
Studio	58	2.4	69	2.7	48	1.8
1-Bedroom	128	3.7	155	4.3	102	2.6
2-Bedroom	97	6.4	120	6.9	62	3.1
3+Bedroom	80	15.5	81	16.8	55	10.3
All	363	4.6	425	5.1	267	2.9

Midtown West

GENERALLY 34TH TO 59TH STREET,
HUDSON RIVER TO WEST OF FIFTH AVENUE



BrownHarrisStevens.com WEB# 14892661



BrownHarrisStevens.com WEB# 15666075

ABSORPTION RATE IN MONTHS: ALL APARTMENTS



CONDOMINIUMS

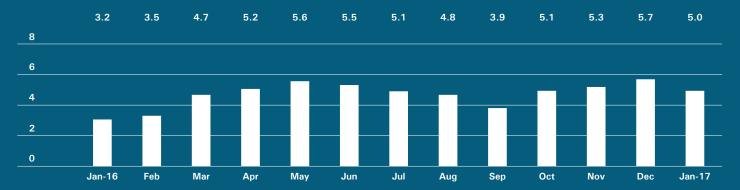
	JANUARY 2017		DECEMBER 2016		JANUARY 2016	
	LISTINGS	ABSORPTION RATE	LISTINGS	ABSORPTION RATE	LISTINGS	ABSORPTION RATE
Studio	18	1.7	26	2.6	22	2.5
1-Bedroom	142	6.3	155	6.1	109	3.5
2-Bedroom	132	11.3	138	11.0	106	5.2
3+Bedroom	85	22.2	88	22.0	80	9.2
All	377	7.8	407	7.9	317	4.6

	JANUARY 2017		DECEMBER 2016		JANUARY 2016	
	LISTINGS	ABSORPTION RATE	LISTINGS	ABSORPTION RATE	LISTINGS	ABSORPTION RATE
Studio	9	2.3	14	2.7	15	2.9
1-Bedroom	35	5.0	40	5.1	31	3.7
2-Bedroom	28	6.5	32	6.6	22	4.3
3+Bedroom	17	20.4	19	19.0	18	15.4
All	89	5.6	105	5.6	86	4.3

Downtown

34TH - 14TH STREET

ABSORPTION RATE IN MONTHS: ALL APARTMENTS



CONDOMINIUMS

	JANUARY 2017		DECEMBER 2016		JANUARY 2016	
	LISTINGS	ABSORPTION RATE	LISTINGS	ABSORPTION RATE	LISTINGS	ABSORPTION RATE
Studio	16	4.4	17	3.2	20	3.3
1-Bedroom	80	4.0	98	4.7	52	2.6
2-Bedroom	145	8.7	152	8.9	79	5.0
3+Bedroom	155	10.0	171	11.9	91	7.7
Loft	52	7.4	66	8.8	46	5.9
All	448	7.1	504	7.7	288	4.7

	JANUARY 2017		DECEMBER 2016		JANUARY 2016	
	LISTINGS	ABSORPTION RATE	LISTINGS	ABSORPTION RATE	LISTINGS	ABSORPTION RATE
Studio	41	2.4	48	2.5	28	1.3
1-Bedroom	62	2.4	94	3.6	42	1.5
2-Bedroom	24	2.6	34	3.2	24	2.4
3+Bedroom	20	6.3	24	6.9	14	7.0
Loft	45	5.3	57	5.9	30	2.6
All	192	3.0	257	3.7	138	1.9

Downtown

SOUTH OF 14TH STREET

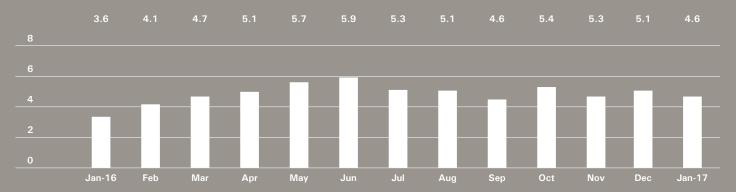


BrownHarrisStevens.com WEB# 14701279



BrownHarrisStevens.com WEB# 16040013

ABSORPTION RATE IN MONTHS: ALL APARTMENTS



CONDOMINIUMS

	JANUARY 2017		DECEMBER 2016		JANUARY 2016	
	LISTINGS	ABSORPTION RATE	LISTINGS	ABSORPTION RATE	LISTINGS	ABSORPTION RATE
Studio	52	5.4	61	6.1	44	3.3
1-Bedroom	144	3.9	167	4.6	123	4.1
2-Bedroom	210	5.6	244	6.3	136	3.3
3+Bedroom	227	7.7	244	7.1	201	6.5
Loft	113	5.6	141	7.0	128	7.3
All	746	5.6	857	6.1	632	4.7

	JANUARY 2017		DECEMBER 2016		JANUARY 2016	
	LISTINGS	ABSORPTION RATE	LISTINGS	ABSORPTION RATE	LISTINGS	ABSORPTION RATE
Studio	35	2.4	43	2.5	35	2.2
1-Bedroom	77	2.2	106	2.9	54	1.5
2-Bedroom	74	3.6	77	3.3	40	2.0
3+Bedroom	28	5.6	41	8.2	28	5.8
Loft	93	4.4	121	5.5	53	2.5
All	307	3.2	388	3.7	210	2.1

Upper Manhattan

GENERALLY NORTH OF 96TH ST. ON THE EAST SIDE, AND 110TH ST. ON THE WEST SIDE

ABSORPTION RATE IN MONTHS: ALL APARTMENTS



CONDOMINIUMS

	JANUARY 2017		DECEMBER 2016		JANUARY 2016	
	LISTINGS	ABSORPTION RATE	LISTINGS	ABSORPTION RATE	LISTINGS	ABSORPTION RATE
Studio	7	3.0	8	2.5	3	0.8
1-Bedroom	51	3.7	58	4.0	31	1.9
2-Bedroom	64	3.9	70	3.6	54	3.1
3+Bedroom	48	6.1	51	6.2	18	2.8
All	170	4.2	187	4.1	106	2.4

	JANUARY 2017		DECEMBER 2016		JANUARY 2016	
	LISTINGS	ABSORPTION RATE	LISTINGS	ABSORPTION RATE	LISTINGS	ABSORPTION RATE
Studio	7	1.8	6	1.6	7	1.8
1-Bedroom	23	1.2	36	1.8	42	2.0
2-Bedroom	48	2.3	60	2.7	50	2.4
3+Bedroom	25	3.8	28	3.8	15	2.1
All	103	2.0	130	2.5	114	2.1

Contact us CENTRAL PARK WEST Kevin Kovesci, EVP Managing Director of Sales CENTRAL PARK

East Side

445 Park Avenue

Hall F. Willkie, President

Bess Freedman, EVP

Managing Director of Sales
and Business Development
Ruth McCoy, EVP

Managing Director of Sales
Richard Ferrari, EVP

Managing Director of Sales
Peter R. Marra, EVP

Managing Director of Sales
Sarah Orlinsky-Maitland, EVP

Managing Director of Sales
Neil M. Laurine, EVP

Managing Director of Sales

Brooklyn Heights
129 Montague Street
Christopher Thomas, EVP

212.906.9200

Park Slope 100 Seventh Avenue Camille Logan, EVP

Prepared by Lisa Rae Castrigno,

©2017 by Brown Harris Stevens.
All Rights Reserved. This information may not be copied, used or distributed without Brown Harris Stevens' consent. While information is believed true, no quaranty is

VP of Research.

made of accuracy.

Tribeca 43 North Moore Stephen Klym, EVP Managing Director of Sales Downtown
130 Fifth Avenue
Stephen Klym, EVP
Managing Director of Sales

Marketing 445 Park Avenue Stephen Kliegerman, President

